

WORKING PAPER SERIES NO 1290 / JANUARY 2011

NON-STANDARD MONETARY POLICY MEASURES AND MONETARY DEVELOPMENTS

by Domenico Giannone, Michele Lenza, Huw Pill and Lucrezia Reichlin





NO 1290 / JANUARY 2011

NON-STANDARD MONETARY POLICY MEASURES AND MONETARY DEVELOPMENTS

by Domenico Giannone¹, Michele Lenza², Huw Pill² and Lucrezia Reichlin³

NOTE: This Working Paper should not be reported as representing the views of the European Central Bank (ECB). The views expressed are those of the authors and do not necessarily reflect those of the ECB.





This paper can be downloaded without charge from http://www.ecb.europa.eu or from the Social Science Research Network electronic library at http://ssrn.com/abstract_id=1739051.

 Université Libre de Bruxelles – ECARES, Avenue Roosevelt CP 114 Brussels, Belgium; e-mail: dgiannon@ulb.ac.be and CEPR.
European Central Bank, Kaiserstrasse 29, D-60311 Frankfurt am Main, Germany; emails: michele.lenza@ecb.int and huw.pill@ecb.europa.eu.

3 London Business School and CEPR; e-mail: Ireichlin@london.edu.

© European Central Bank, 2011

Address Kaiserstrasse 29 60311 Frankfurt am Main, Germany

Postfach 16 03 19 60066 Frankfurt am Main, Germany

Telephone +49 69 1344 0

Internet http://www.ecb.europa.eu

Fax +49 69 1344 6000

All rights reserved.

Any reproduction, publication and reprint in the form of a different publication, whether printed or produced electronically, in whole or in part, is permitted only with the explicit written authorisation of the ECB or the authors.

Information on all of the papers published in the ECB Working Paper Series can be found on the ECB's website, http://www. ecb.europa.eu/pub/scientific/wps/date/ html/index.en.html

ISSN 1725-2806 (online)

CONTENTS

Abstract		4
Non technical summary		5
1	Introduction	7
2	'Text-book' models of broad money supply and some monetary facts	9
3	The ECB's non-standard monetary policy measures after Lehman	12
4	Macroeconomic implications of non-standard measures 4.1 Exercise 1: insulation of money and cred	20 1it
	flows from the impact of financial crisis 4.2 Exercise 2: effect of spreads	21
	on monetary and credit variables	25
5	Concluding remarks	28
References		31

3

Abstract: Standard accounts of the Great Depression attribute an important causal role to monetary policy errors in accounting for the catastrophic collapse in economic activity observed in the early 1930s. While views vary on the relative importance of money versus credit contraction in the propagation of this policy error to the wider economy and ultimately price developments, a broad consensus exists in the economics profession around the view that the collapse in financial intermediation was a crucial intermediary step. What lessons have monetary policy makers taken from this episode? And how have they informed the conduct of monetary policy by leading central banks in recent times? This paper sets out to address these questions, in the concludes that the Eurosystem's non-standard monetary policy measures have supported monetary policy transmission and avoided the calamity of the 1930s.

- Keywords: Non-standard monetary policy, monetary policy shocks, Great Recession, money and credit.
- JEL codes: E5: Monetary policy, central banking, and the supply of money and credit; E4 Money and interest rates; E32 Business fluctuation, cycles

Non-technical summary

The financial crisis of 2007-10 has posed significant challenges for monetary policy in the euro area, as elsewhere. In response, the ECB has not only cut its official interest rates significantly, but also introduced a package of non-standard monetary policy measures, collectively labelled 'enhanced credit support'. These latter measures were motivated by a need to ensure the continued effectiveness of the transmission of the conventional monetary policy stance to broader financial conditions, to the real economy and ultimately to price developments, in an environment where the financial system was subject to considerable stress.

The ECB's non-standard measures were therefore intended to *complement* standard interest rate decisions, rather than substitute for them. The Governing Council decided on an interest rate level appropriate to fulfil its price stability mandate, and then implemented a set of non-standard measures aimed at ensuring this policy stance was successfully transmitted to the economy as a whole.

Against this background, evaluation of the effectiveness of the ECB's non-standard measures should focus on whether, in the face of the financial crisis, monetary policy transmission has been maintained in the euro area. The technical challenges faced in making such an assessment are formidable. Since the ECB acted promptly to the onset of crisis, distinguishing the macroeconomic impact of the policy response from the underlying shock which triggered that response is inherently very difficult. And separating the effects of shocks to credit demand and those to credit supply is easier said than done when all we observe only the outcome of the interplay between these forces, as reflected in the credit data. These are well-known and longstanding issues in the empirical literature on monetary policy; but they have become particularly acute in analyzing the events of recent years, given the financial crisis.

This paper does not resolve all (or any) of these thorny issues. Rather, using machinery developed in the context of the ECB's monetary analysis, it sets out to establish some of the stylized facts surrounding the recent behaviour of the euro area monetary transmission mechanism, focusing on the intensification of the financial crisis after the failure of Lehman Brothers (specifically, September 2008 through early 2010). On the basis of these stylized facts, a preliminary assessment of the effectiveness of the ECB's non-standard measures can be made. But, perhaps more importantly, getting the facts straight is crucial in setting the agenda for further research. Since existing theoretical models of bank behaviour in the transmission process have been revealed as inadequate by recent events, establishing the empirical basis for revising and improving these models is an important contribution of the paper.

More specifically, we use estimates of a large Bayesian VAR model of the euro area macroeconomy that embodies a rich set of monetary and financial variables (Giannone et al., 2010) to establish a characterization of the 'pre-crisis' regularities in euro area monetary policy transmission. We then produce forecasts for the post-Lehman period using this model conditional on the actual path of economic activity. This exercise is seen as establishing a benchmark for the analysis. It represents 'normal' monetary transmission by characterizing economic behaviour anticipated on the basis of precrisis regularities in the time series, given the crisis-related fall in economic activity.

The actual behaviour of key macroeconomic variables is then compared with this model-based benchmark. By their nature, the actual series also embody the impact of the crisis-related fall in activity. But they also include (at least) two other elements: on the one hand, the impact of the financial crisis on the financial system itself; and, on the other, the effects of the ECB's non-standard measures. The extent to which the *actual* behaviour of macroeconomic variables mimics that *simulated* using the model therefore offers an insight into whether the non-standard measures have *offset* the impact of the financial system, so as to maintain the normal pattern of monetary policy transmission at the macroeconomic level. Given the objectives of the ECB's non-standard measures described above, this offers a natural measure of their effectiveness.

Analysis of the post-Lehman period using this approach demonstrates that both short-term bank loans to non-financial corporations and M1 behaved in line with pre-crisis data regularities. These two series are of special note: they have been widely identified as potential key channels for the transmission of the financial crisis, especially in its most intense phase. The former is seen as playing a crucial role in buffering the corporate sector's financial situation in the face of unexpected fluctuations in cash flows, whereas the latter is a crucial source of monetary liquidity for payments. That these series behaved in line with pre-crisis norms suggest the ECB's non-standard measures were effective in containing the immediate impact of the financial crisis, insulating – at least in part – the monetary policy transmission mechanism from the crisis at the crucial post-Lehman moment.

That said, other variables do show more aberrant behaviour during the crisis, which persists through 2010. We interpret this as indicative of the limitations of the ECB's non-standard measures: they cannot offer a permanent solution to underlying structural problems in the financial sector, which need to be addressed directly.

In sum, we interpret our results as offering evidence that the non-standard monetary policy measures introduced by the ECB following Lehman's demise were successful in insulating, at least in part, the liquidity and credit conditions facing households and firms from the breakdown of financial intermediation seen in the interbank money market in late 2008. They supported financial intermediation, credit expansion and monetary policy transmission in the euro area in the face of financial crisis, as was intended. While the results of our analysis are necessarily preliminary and multifaceted, they thus point to the effectiveness and success of the ECB's non-standard measures.

1. Introduction¹

Standard accounts of the Great Depression (notably the seminal offering of Friedman and Schwartz, 1963) attribute an important *causal* role to monetary policy errors in accounting for the catastrophic collapse in economic activity observed in the early 1930s. In particular, the Federal Reserve's failure to halt the collapse in the money stock following the banking crisis of 1931 is seen as a crucial mistake.² While views vary on the relative importance of money versus credit contraction in the propagation of this policy error to the wider economy and ultimately price developments,³ a broad consensus exists in the economics profession around the view that the collapse in financial intermediation was a crucial intermediary step.

What lessons have monetary policy makers taken from this episode? And how have they informed the conduct of monetary policy by leading central banks in recent times? Using the frameworks developed by Giannone et al. (2010) and Lenza et al. (2010), this paper sets out to address these questions, in the context of the financial crisis of 2008-09 and with application to the euro area. In doing so, the paper draws together two strands of literature: one that explores the nature and rationale of non-standard monetary policy measures, understood as those relying on instruments other than changes to short-term official interest rates;⁴ and another which investigates the evolution of bank balance sheets, as reflected in monetary and credit developments, and their impact on monetary policy transmission.

We believe that connecting these two literatures is essential when assessing the success of non-standard monetary policy measures during the recent crisis episode. A growing number of papers evaluate the impact of central bank balance sheet expansion on the slope and level of the yield curve.⁵ Yet the first-order objective of the non-standard measures – especially in a bank-centred financial system, like that of the euro area – has been to support ongoing financial intermediation and market functioning: in other words, to avoid the mistakes of the early 1930s. This cannot meaningfully be evaluated by looking at the marginal impact of measures on specific asset markets. A more comprehensive approach is required – one that entails a rich analysis of developments in money and credit aggregates and an evaluation of the effectiveness of monetary policy transmission.

¹ Material underlying this paper was presented at the CIMF Cambridge conference on unconventional monetary policy measures in March 2010 and at the Bank of England CCBS research workshop in July 2010. Thanks are due to many colleagues at the ECB for helpful comments.

² See: Meltzer (2007).

³ See: *e.g.*, Bernanke (1983).

⁴ For a brief summary of measures, see: Borio and Disyata (2009).

⁵ See: *e.g.*, Kozicki et al. (2010); Gagnon et al. (2010); and Joyce et al. (2010).

While recognizing the practical and methodological challenges entailed, in this paper we set out to construct counterfactual macroeconomic scenarios that accord a central place to the financial and monetary variables at the heart of recent experience, against which observed outcomes can be compared. To simplify, we focus on a specific phase of the financial crisis, namely the period after the failure of Lehman Brothers (specifically, September 2008 through early 2010).⁶

To anticipate our results, we show that the behaviour of key financial and monetary aggregates – notably M1, short-term bank loans to non-financial corporations and (albeit to a somewhat lesser extent) loans to households – can be explained on the basis of historical regularities estimated in the pre-crisis sample, once developments are conditioned on the *actual* path of economic activity. In other words, one does not need to rely on exceptional or aberrant behaviour in the financial sector to explain developments in money and credit following the failure of Lehman. The ensuing weakness of economic activity suffices to account for what was observed.

To be clear: we do not claim that such exercises demonstrate that financial shocks played no part in the dramatic fall in economic activity observed in the second half of 2008. Nor do we claim that the evolution of loan dynamics in the euro area can be attributed solely to credit demand, rather than credit supply, factors. These are important questions. But answering them requires robust identification of the underlying economic shocks within a fully-specified structural model of the euro area economy and financial system, something the analysis employed in this paper does not provide.

Nonetheless we believe that our results are informative. In particular, they are consistent with the view that the recent evolution of the euro area economy can be explained as the incidence of a 'big shock', which propagated to economic activity largely through conventional channels, rather than as a fundamental change in the behaviour of the economy (a 'structural break'). Thus, while we necessarily remain agnostic regarding the factors that led to the simultaneous downturn in real activity and financial intermediation in September 2008, we argue that the interactions between financial and monetary flows, on the one hand, and the real economy, on the other, in the subsequent period largely reflect historical regularities, given the introduction of non-standard monetary policy measures by the Eurosystem (and other initiatives by the policy authorities).

We interpret these results as evidence that the non-standard measures introduced by the ECB following Lehman's demise were successful in, at least partially, insulating the liquidity and credit conditions facing households and firms from the breakdown of financial intermediation seen in the



⁶ *i.e.*, before the euro area sovereign debt crisis that emerged in Spring 2010 had exerted a strong influence on the time series for monetary and financial variables.

interbank money market.⁷ By implication, 'propagation via financial collapse' – seen as central to the emergence of the Great Depression in the 1930s – was largely avoided in the recent episode. In this sense, the non-standard monetary policy measures introduced by the ECB in the autumn of 2008 can be viewed as successful.

The remainder of the paper is organized as follows. As background to the discussion, Section 2 recalls important features of the two financial crisis episodes discussed above. Section 3 then describes how the Eurosystem responded to the financial crisis of 2007-09, emphasising how this response differed from that of other central banks and to that of the Federal Reserve in the 1930s. Section 4 presents two model-based exercises to explore the impact of non-standard measures, while Section 5 offers some brief concluding remarks deriving from this analysis.

2. 'Text-book' models of broad money supply and some monetary facts

Text-book models of the broad money supply process revolve around the manipulation of a number of accounting identities describing banks' holdings of central bank reserves and private sector holdings of cash and deposits. The standard 'money multiplier' formulation leads to the following expression:

$$M = mH$$
$$= \left(\frac{1+k}{k+r}\right)H$$

where: M is broad money; H is high-powered money (*i.e.* central bank monetary liabilities); k is the ratio of cash holdings to deposit holdings for the non-bank private sector; r is the ratio of central bank reserves to deposits issued by the banking sector; and m is the money multiplier.

Figure 1 illustrates the significant drop in the money supply in the US during the Great Depression: on the basis of data presented by Rasche (1987), the stock of M1 fell by approximately 20% between 1931 and 1933. The fall in M1 occurred notwithstanding a substantial rise in currency in circulation, which increased by almost half over the same period. Taken together, these developments mechanically imply a substantial fall in the money multiplier.⁸

Of course, we recognise that these measures cannot be seen in isolation. Governments also took substantial action in early October 2008, notably by offering guarantees and other fiscal support to the financial system. However, as is argued in Section 3 below, we view the malfunctioning of the money market as being a key element of transmission during this episode: and this is where the ECB's actions were most relevant.

⁸ Defined here as the ratio of M1 to currency in circulation.

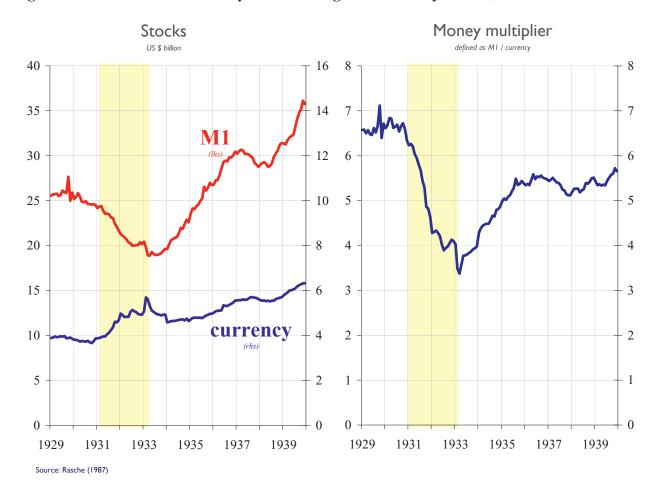


Figure 1: Behaviour of US money stocks during the Great Depression, 1929-39

It is interesting to compare these developments with those observed during the 2007-09 financial crisis. Figure 2 shows data for the euro area. In this chart, we also include the broader monetary aggregate M3, which (*inter alia*) includes time and savings deposits, in addition to the overnight deposits included in M1. Moreover, we have adopted a more comprehensive definition of the monetary base, including not only currency and central bank reserves held by banks, but also recourse made by central bank counterparties to the ECB deposit facility.

In the euro area, money multipliers demonstrate some volatility after the collapse of Lehman in September 2008. This reflects the increased volatility of the monetary base from October 2008, as a variety of non-standard monetary policy measures were introduced by the ECB. That said, notwithstanding this volatility, several features of the data stand out. In particular, the M3 multiplier behaved quite differently to the M1 multiplier: the latter gyrated around its relatively stable, pre-existing downward trend during the two years after Lehman's failure, whereas the M3 multiplier fell significantly, mirroring the fall seen in the US multiplier after 1931.

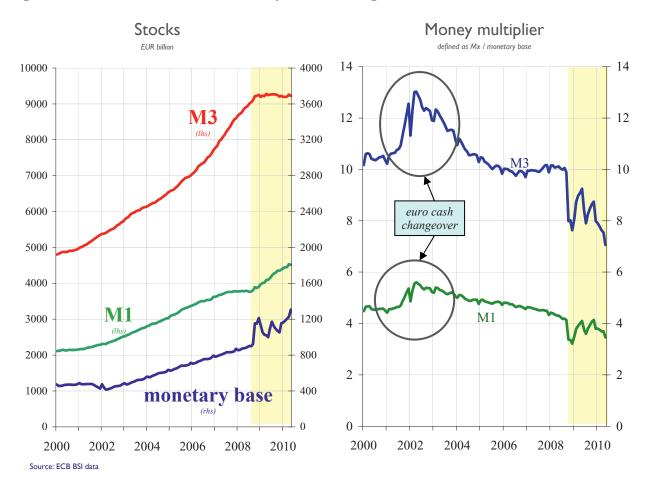


Figure 2: Behaviour of euro area money stocks during the financial crisis, 2000-10

Prima facie, such similarity gives obvious reason for concern. Yet the drivers of the fall in the euro area M3 multiplier after Lehman were quite different from those seen during the US Great Depression. The broad money stock *remained stable* during the 2008-09 crisis. As a result, the fall in the multiplier owed *exclusively* to the more rapid expansion of the monetary base. In short, unlike during the Great Depression, there was no fall in the stock of broad money, despite the lower money multiplier. And the stock of M1 rose *more* rapidly than in prior years, with the M1 multiplier continuing on its downward trend rather than collapsing dramatically as seen in the US during the early 1930s.⁹

Of course, this comparison has its limitations. Financial structure has evolved significantly over the past eighty years. This is recognised, in part, by considering a broader aggregate (M3) in addition to M1) in the exercise – but clearly inadequately so. While the events of the early 1930s are explained largely in terms of a run on retail deposits, the recent crisis has been characterised as a run on wholesale bank funding (*e.g.* what Gorton and Metrick (2009) have labeled the 'run on repo' in a

⁹ Indeed, it is noticeable that while broad money (M3) continued to expand strongly after the first emergence of money market tensions in August 2007 and only stagnated with the failure of Lehman in September 2008, the pattern of narrow money (M1) developments is quite different: slowing and stagnation after August 2007, followed by a revival of expansion from September 2008 onwards (see Figure 2).

securitised banking system). In the former case, the Federal Reserve is criticised for its failure to act as a traditional 'lender of last resort' by accommodating heightened demand for currency at a time of financial stress.¹⁰ In the latter case (and as discussed further in Section 3 below), the ECB has stepped up its provision of intermediation services through its operational framework for the implementation of monetary policy in order to complement (and, at times, replace) the frozen interbank money market at the centre of wholesale bank funding activity.

The traditional characterisation of the broad money supply process obscures these nuances. For example, one simplistic interpretation of recent events – suggested by the money multiplier identity described above – is that the ECB 'injected' sufficient high-powered money into the financial system so as to offset the contractionary impact of a declining money multiplier on the broad money stock. In other words, the ECB avoided the mistake of the 1930s Federal Reserve identified by Friedman and Schwartz. But such a view begs new questions: why did the ECB not inject *more* base money, so as to allow M3 to contain to expand at pre-crisis rates? And what was the *cause* of the fall in the money multiplier? Can it really be viewed as exogenous to the ECB's policy decisions, as this treatment suggests?

Answering these questions requires a more structural interpretation of the evolution of various monetary quantities. And, in turn, this requires development of a deeper understanding of the intentions and actions of the central bank, the banking sector, and borrowers and depositors in the private sector. As Goodhart (2010) emphasises, the money multiplier framework is an inadequate lens for this purpose. In the remainder of this paper, we employ the empirical framework presented in Giannone et al. (2010) to explore these interactions in a data-rich setting. This model has been developed for use in the ECB's regular monetary analysis. It allows us to establish some 'stylised facts' or regularities in the pre-crisis monetary and financial data that can be used as a benchmark against which to compare actual monetary developments (observed in real time) during the financial crisis itself.

3. The ECB's non-standard monetary policy measures after Lehman¹¹

Following the failure of Lehman on 15 September 2008, panic gripped global financial markets. Money market interest rate spreads rose substantially, as interbank liquidity dried up and markets 'froze'. At its peak following Lehman's collapse, the spread between unsecured interbank deposit rates (EURIBOR)

¹⁰ More specifically, one might argue that the criticism centres on the Federal Reserve's failure to signal clearly *ex ante* that it would fulfil such a lender of last resort function. In line with the literature on policy rules, this approach would have altered private expectations and stabilised private behaviour prior to the financial crisis. See, for example, the simulations presented in Christiano et al. (2003).

¹¹ This section draws heavily on Lenza et al. (2010), to which readers are referred for more details.

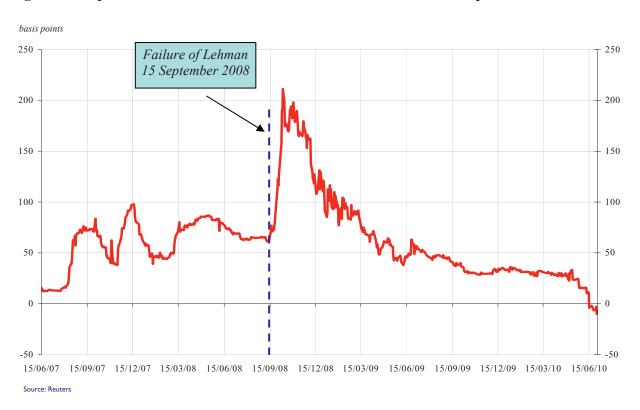


Figure 3: Spread between 3-month EURIBOR and 3-month GC repo rate

and secure repo rates at the three-month maturity exceeded 200 basis points in the euro area (see Figure 3) – and the equivalent spreads were even higher in the US and UK.

On the basis of a structural model of the money market where the existence of informational asymmetries between market participants gives rise to adverse selection among banks, Heider et al. (2009) offer a compelling explanation of these developments. While their model is inevitably highly stylised, it demonstrates how concerns about the solvency of specific banks can lead to the breakdown of interbank trading.

The model distinguishes three regimes: first, a situation of low interest rate spreads and active interbank trading; second, a market exhibiting elevated spreads and adverse selection, with continued but lower trading volumes; and third, a regime where market trading breaks down. What determines the transition from one regime to another in this model is the extent of concerns about counterparty solvency. But when such concerns emerge, the outcome is heightened liquidity risk for *all* banks, not just those which are perceived to face a heightened threat of insolvency as credit risks mount.

At a conceptual level, the various regimes identified in this model can be associated with the different phases observed during the financial crisis: the pre-crisis normality; the initial tensions in the euro money market after August 2007; and the sudden intensification of those tensions after Lehman failed, leading to a money market 'freeze' in late September 2008. Once it was demonstrated that significant institutions such as Lehman could default, concerns about counterparty risk mushroomed to the extent that the interbank money market dried up almost completely. For a banking sector reliant on the wholesale money market for its marginal funding needs, this posed serious risks to the financial system, to the flow of credit to the productive sectors and thus to financial, macroeconomic and, ultimately, price stability.

Against this background, the authorities stepped into action. While it should be recognised that the non-standard measures introduced by the Eurosystem in this context were part of a broader policy response,¹² they were nonetheless the crucial element in addressing the immediate liquidity crisis.

The main objective of the non-standard measures introduced by the Eurosystem was the expansion of *central bank intermediation*. This was intended to *substitute* for interbank transactions that could no longer take place owing to the malfunctioning private money market. Allowing greater intermediation across the Eurosystem balance sheet prevented a collapse of the financial sector and mitigated the impact of market turmoil on the real economy. In other words, the Eurosystem's actions can be seen as the modern-day equivalent of a 'lender-of-last-resort'. Rather than providing cash to banks so that they can meet retail deposit runs – as the Federal Reserve conspicuously failed to do in the early 1930s – the ECB set out to provide 'intermediation-of-last-resort' as the interbank money market froze, with the goal of preventing a fire-sale of marketable assets and the costly premature liquidation of loans, as banks lost access to market sources of liquidity and short-term funding.¹³

How was central bank intermediation expanded? In line with the description of financial intermediation that can be found in any standard banking text book, the Eurosystem's activities grew along a number of dimensions.

First, *maturity transformation* performed by the Eurosystem increased significantly. By: (a) increasing the share of liquidity supplied at its long-term refinancing operations (LTROs) relative to its regular main refinancing operations (MROs); and (b) increasing the maturity structure of its LTROs by offering oneyear operations; the Eurosystem substantially increased the average maturity of its outstanding repo operations. And since these operations were 'funded' by the accumulation of excess liquidity at the Eurosystem's (overnight maturity) deposit facility, this resulted in substantial maturity transformation, allowing the banking sector to become less reliant on (very) short-term financing and passing at least part of the maturity mis-match inherent in banking activities to the central bank.



¹² Involving (*inter alia*): a substantial easing of monetary policy by conventional means (*i.e.*, lower key ECB interest rates); fiscal stimulus; and substantial government support to the financial sector (*e.g.*, in the form of government guarantees to bonds issued by banks or outright recapitalisation of banks facing solvency problems).

¹³ For the ECB's official description of the specific measures taken as part of its programme of 'enhanced credit support', see: Trichet (2009).

Second, the Eurosystem increased its provision of *liquidity transformation*. In particular, the Eurosystem accepted as collateral in its refinancing operations assets that had become illiquid in financial markets (notably mortgage-backed securities, given the freezing of the private market for securitised instruments). In its operations, the Eurosystem provided cash loans against the security of these assets. The banking sector was therefore able to transform illiquid instruments into cash at relatively low cost, avoiding a need to engage in disorderly 'fire sales' of those assets to raise liquidity. Such fire sales may have led to a self-sustaining downward spiral in asset markets and collateral values, imposing capital losses and liquidity squeezes on the banks themselves. In short, the systemic threat posed by fire sale externalities was contained by central bank action.

Third, the Eurosystem increased its provision of *transactions services* and its support to the distribution of liquidity within the financial sector. This was facilitated by the very large number of counterparties eligible for Eurosystem operations, which allowed the central bank to establish itself as a central 'hub' in the network of interbank transactions. Participation in Eurosystem operations increased over the course of the crisis as central bank intermediation replaced interbank transactions: at the peak, more than one thousand different counterparties bid at the operations.

Finally, the Eurosystem contributed to *addressing the information problems* that were widely seen – for example, in the Heider et al. (2009) model – as underlying the financial crisis. In particular, the Eurosystem conducted operations in a manner that protected counterparties' anonymity and thus avoided the danger that operations were 'stigmatized' leading to an exacerbation of adverse selection problems.¹⁴

The details of the specific operational actions implemented to achieve these objectives have been discussed elsewhere (*e.g.*, by Lenza et al, 2010). Rather than repeat them here, we focus on the key feature of the Eurosystem's approach, namely its adoption of a *fixed rate / full allotment* (FRFA) tender procedure.

Adopting such a procedure in its operations implied that the Eurosystem accommodated banks' demand for liquidity and central bank intermediation *in full*, at price conditions determined by the ECB. In other words, there was no rationing of access to central bank intermediation: at the pre-announced price (i.e. the fixed rate at the MROs), the supply of central bank liquidity and intermediation was perfectly elastic. In line with the prescription offered by Cùrdia and Woodford (2010) on the basis of their theoretical model, banks' demand for central bank liquidity was satiated. In an environment of

¹⁴ Of course, this approach implicitly protected banks from the scrutiny of market discipline in their (very) short-term financing. By implication, the Eurosystem's risk control measures became the key monitoring and disciplining mechanism. The ECB emphasised that the responsible authorities (regulators, supervisors and ultimately the government) would need to address, in a timely way, any underlying solvency and other fundamental problems in the banking sector.

financial crisis and dysfunctional markets where the demand for central bank intermediation was strong, this led to a significant increase in the volume of outstanding repo operations (on the asset side of the central bank balance sheet) and in the monetary base (on the liabilities side) (see Figure 4).

What is crucial to see is that the expansion of the Eurosystem balance sheet illustrated in Figure 4 should *not* be understood in terms of either: (a) an attempt to expand the money supply directly by 'printing money'; or (b) an 'injection of liquidity' into the money market by the central bank. Rather the balance sheet expansion was a *by-product* of a set of non-standard measures aimed at supporting the functioning of crucial segments of the financial market, thereby promoting effective monetary policy transmission and avoiding a financial collapse similar to that of the 1930s.

This characterisation distinguishes the Eurosystem's actions from the 'quantitative easing' policies adopted by some other central banks from Spring 2009 onwards.^{15,16} Quantitative easing involves purchases of assets in functioning and liquid markets, in an attempt to increase money holdings (and reduce bond holdings) in the private sector so as to prompt further portfolio balance effects with potential implications for the structure of yields and returns in the economy.¹⁷

Two further observations develop the distinction between quantitative easing and the Eurosystem's employment of FRFA tenders as the central part of its programme of 'enhanced credit support'.

First, by adopting the FRFA procedure, the Eurosystem ceded control over volumes allotted in its operations to its counterparties. Thus quantities on the Eurosystem balance sheet were driven by private choices, not policy decisions.

Second, the 'active' choice made by the counterparties concerned the asset side of the Eurosystem balance sheet (i.e. bidding volumes at the refinancing operations). Recourse to the deposit facility and expansion of the monetary base (as shown in Figure 4) was a 'passive' consequence of the excess central bank liquidity in the money market. Since the banking sector's aggregate demand for central bank intermediation led to a stock of central bank liquidity in excess of that required to meet reserve

¹⁵ It should be recognised that the Eurosystem's covered bond purchase programme (introduced in June 2009) and securities markets programme (introduced in May 2010) did involve outright asset purchases at the initiative of the ECB. However, the overall volume of these measures (reflected in the item 'euro securities held for monetary policy purposes' in Figure 4) was small compared with the overall balance sheet and its expansion. Moreover, these asset purchases tool place in dysfunctional markets with the goal of supporting the improvement of market functioning. They were not explicitly intended to expand liquidity (e.g. with the intent to prompt portfolio re-allocation in the private sector). Indeed, the liquidity implications of asset purchases under the SMP were offset by special liquidity absorbing fine-tuning operations conducted by the Eurosystem.

¹⁶ As described in Lenza et al. (2010), greater cross-country similarity characterised the central bank response to the emergence of money market tensions in August 2007 and the immediate reaction to Lehman's failure. As in the euro area, in the US and UK these measures focused on supporting money market functioning, even if the precise means employed varied according to the design of central banks' operational frameworks for monetary policy implementation and the structure of the financial system in the respective jurisdictions.

¹⁷ See: Joyce et al. (2010) for a discussion of the various channels envisaged and an empirical evaluation of their efficacy in the UK context.

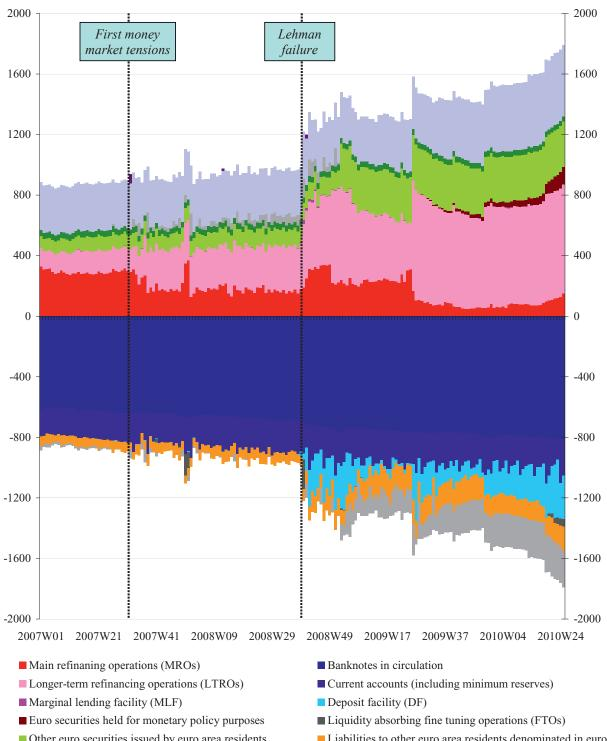
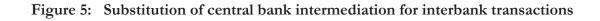
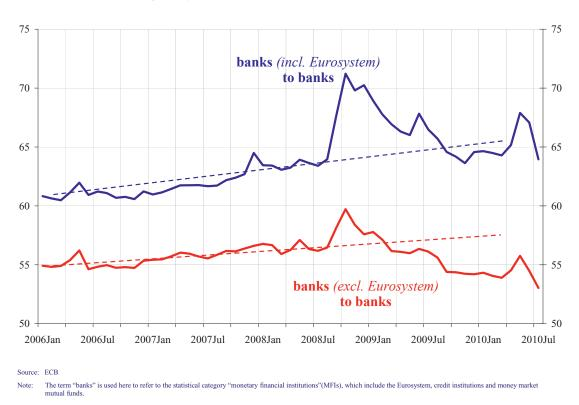


Figure 4: Eurosystem balance sheet

EUR billions

- Other euro securities issued by euro area residents
- General government debt denominated in euro
- Net foreign assets
- Liquidity providing fine tuning operations (FTOs)
- Liabilities to other euro area residents denominated in euro
- Other autonomous factors (net)





intra-MFI (bank) sector credit as a percentage of credit to the non-financial sector

requirements, those 'cash-rich' banks with structurally long liquidity positions simply accumulated reserve holdings at the deposit facility. In the dysfunctional money market, they were not prepared to lend these holdings in the market given concerns about counterparty risk. And even if they bought financial assets and/or made loans when seeking higher returns than available at the deposit facility, such transactions merely transferred the excess liquidity to another bank. Ultimately, the increase in the deposit facility was inevitable – the result of an accounting identity.

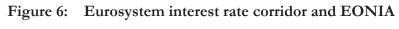
In sum, the Eurosystem's non-standard measures should be understood as an attempt to accommodate heightened demand for central bank intermediation from the private sector at a time when private markets were dysfunctional. This is reflected (albeit imperfectly¹⁸) in Figure 5, which demonstrates that the decline in interbank credit positions from September 2008 disappears when positions vis-à-vis the Eurosystem are included in the data.

In the money market, this can be characterised as a switch of regimes: from a 'normal' regime, where the Eurosystem supplied sufficient liquidity to meet the aggregate banking sector's net (or consolidated) liquidity needs and relied on the market to distribute that liquidity efficiently across individual banks; to

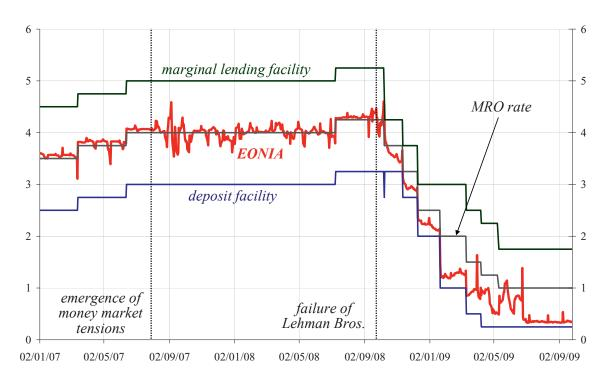
¹⁸ In particular, the economically-relevant nature of this substitution of central bank intermediation for interbank activity refers to the *flow* of transactions (many of which have a short maturity) rather than the *stock* of outstanding positions at end-month (illustrated in Figure 5). However, transactions data for the money market is sparse.

a 'crisis' regime, where tensions implied that the market could no longer be relied upon to distribute liquidity efficiently. In the latter case, the Eurosystem was forced to accommodate the gross liquidity needs of individual banks, since the market's netting mechanism no longer worked. Since gross transactions among institutions within the banking sector are much higher than the net liquidity needs of the consolidated banking sector, even a partial switch from normal to crisis regime implied a substantial expansion of the Eurosystem balance sheet – including the monetary base.

These measures were not without their repercussions on market interest rates. The expansion of central bank intermediation allowed banks to by-pass money market tensions as necessary. As shown in Figure 3, money market spreads at term maturities therefore fell: the underlying adverse selection problem was overcome by relying on the central bank to deal with information problems. Moreover, the presence of excess liquidity in the overnight market and the resulting recourse to the deposit facility implied a fall in the EONIA (i.e. the euro interbank overnight money market rate). More precisely, the spread between the EONIA and the ECB policy rate (i.e. the fixed rate at the MRO) turned negative, as market rates declined towards the deposit facility rate (see Figure 6). Through accommodating counterparties' demands in terms of quantities, the Eurosystem was therefore able to influence market prices.



percent per annum



4. Macroeconomic implications of non-standard measures

Having described the intent and content of the Eurosystem's package of non-standard monetary policy measures, we now attempt to evaluate their macroeconomic impact.

Such an assessment is fraught with identification problems. The introduction of non-standard monetary policy measures was triggered by the incidence of very significant and unprecedented financial shocks. Given the necessarily prompt and broad-based response of the policy authorities to the freezing of the money market, the shock and the policy responses to it are inevitably temporally closely aligned. By implication, distinguishing the impact of non-standard monetary policy measures from the impact of the shocks that prompted them or other policy responses is inherently very difficult (a compounding of the problem well understood from the large literature on the identification of (conventional) monetary policy shocks). Furthermore, assessments of the efficacy of the non-standard measures will depend on what is seen as the counterfactual: if the alternative is a repeat of the Great Depression, this will lead to quite different conclusions than an alternative of a return to normality.

In this paper, we adopt a more limited approach, focusing on a much more specific issue: the transmission of non-standard measures via monetary and financial variables. This is a topic of special interest in the ECB context, given the emphasis that it has traditionally placed on monetary analysis in the formulation of monetary policy decisions.¹⁹ Yet many other central banks and commentators have come to place renewed interest on monetary, credit and balance sheet developments as a consequence of the financial crisis: we thus believe that the analysis is of more general interest.

While recognising that we are creating something of a 'straw man', for expositional purposes it is useful to establish a benchmark for our discussion. This derives from the concerns expressed in some quarters about the effectiveness of the transmission of the ECB's non-standard measures to the economy as a whole. In particular, doubts have surrounded whether the expansion of the monetary base has 'passed-through' to stronger broad money and bank credit growth, as the traditional text book 'money multiplier view of the world' (discussed in Section 2) would imply.

As discussed above, this text book characterisation relies on the mechanical application of various accounting identities to describe the interactions among central bank measures, bank behaviour, the decisions of borrowers and lenders in the productive sectors, and the evolution of the real economy. Our approach sets out to replace these accounting identities with a richer, behavioural view of how the non-standard measures are transmitted through the financial sector to the real economy, and ultimately to longer-term price developments. It offers a lens to understand this transmission process, taking an empirical view of the behaviour of banks, borrowers and money holders.

¹⁹ See: Fischer et al. (2009) and Papademos and Stark (2010) for discussions.

Taking this perspective, an entirely different view of the impact of the Eurosystem's non-standard measures emerges. On the basis of the discussion in Section 3, this starts from the recognition that the expansion of the monetary base reflects the ECB's attempt to use central bank intermediation to 'bridge the gap' created by the freezing of the interbank money market and its impact on interbank transactions, rather than a mechanism to expand bank balance sheets mechanically.

Viewed in this light, the Eurosystem's non-standard measures aim at insulating monetary and credit developments from the immediate impact of the financial crisis in the money market. Their success should thus be evaluated on whether they prevented a disorderly deleveraging – associated with a premature calling of outstanding bank loans and asset 'fire sales' – not on whether they induced an immediate renewed expansion of bank credit equi-proportional to the expansion of the monetary base.

To evaluate the Eurosystem's non-standard measures on this basis, we use the analytical machinery developed in Giannone et al. (2010).²⁰ This paper presents an empirical model of the euro area economy, which – in addition to the normal set of macroeconomic variables – captures the joint cyclical behaviour of a large number of monetary and credit aggregates, as well as interest rate spreads, yields and asset prices. More specifically, the paper constructs a very general multivariate linear model for thirty-nine euro area monthly time series, using a vector autoregressive (VAR) specification with 13 lags for the (log-)level of these variables. The so-called 'curse of dimensionality' is addressed using Bayesian shrinkage methods, as suggested in De Mol et al. (2008) and Banbura et al. (2010). This model is used to conduct two exercises.

4.1 Exercise 1: Insulation of money and credit flows from the impact of financial crisis

Using the Giannone et al. machinery, we conduct the following exercise. First, the model is estimated over the pre-crisis sample, from January 1991 to August 2008. This estimation should be understood as establishing the statistical regularities or 'stylised facts' inherent in the 'pre-crisis' euro area economy, with a focus on the monetary and financial aspects. Second, using this model we construct a forecast of monetary and credit variables of interest for the period from January 1999 until March 2010. This forecast is conditional on the actual path of the variables capturing economic activity in the model (*i.e.* industrial production). Third, we compare these conditional forecasts of monetary and credit variables with the actual observed series. The results of this exercise are shown in Figure 7.

As one would expect, the in-sample forecasting performance of the model is good: the forecast path of the variables follows the observed data quite closely from 1999 through to August 2008. The focus of our interest is on the out-of-sample period covering the financial crisis, i.e. from September 2008 onwards.

²⁰ For details of the model, readers are naturally referred to the paper itself.

Our interpretation of the exercise is as follows. The conditional forecast (labeled '*simulated*' in Figure 7) reflects the anticipated evolution of monetary and credit variables given the observed path of economic activity during the financial crisis, assuming that the historical pre-crisis regularities in the euro area data are maintained. One can conceive of this as a benchmark capturing 'normal' behaviour of the monetary and credit sector in the context of a marked fall in economic activity.

By its nature, the observed evolution of monetary and credit variables ('actual' in Figure 7) is also conditional on the observed path of economic activity. More substantially, it is also conditional on two further factors which differentiate it from the model forecast. First, the actual behaviour of the monetary and financial sector over this period is not (necessarily) 'normal' – indeed, in a context of financial crisis, one might anticipate otherwise. Second, the observed data reflects also the impact of the non-standard monetary policy measures by the Eurosystem, which – again, by their nature – are not part of the 'normal' regime of the pre-crisis regularities captured in the model.

We assume – not unreasonably in our view, given the narrative offered in Section 3 – that the behaviour of the euro area banking system, and thus the evolution of monetary and credit variables, was influenced by the financial crisis. Other things equal, this would point to a divergence of the actual and simulated paths of these variables shown in Figure 7. But other things are not equal, in particular along one dimension. The actual paths also include the impact of the Eurosystem's non-standard measures. Divergence between the actual and simulated paths can thus be interpreted as a measure of the extent to which the introduction of non-standard measures failed to offset the impact of the financial crisis on the banking sector, resulting in an overall ('reduced form') impact on money and credit growth and their relationship with other macroeconomic variables. And, by the same token, similar actual and simulated paths can be seen as evidence of the success of the financial crisis on financial institutions and markets; that is, the extent to which they avoided the failures of the Federal Reserve in the early 1930s identified by Friedman and Schwartz.

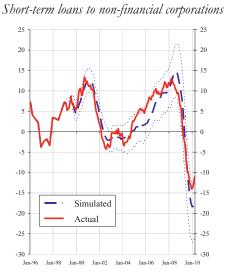
Inspection of Figure 7 gives rise to the following conclusions.

First, the observed behaviour of narrow money (M1) after the collapse of Lehman Brothers is not statistically distinguishable from the model's conditional forecast. This reflects the strong liquidity effect driving the behaviour of $M1^{21}$ – the sharp fall in short-term interest rates both observed in the data and predicted by the model (given the contraction of real activity) gives rise to stronger demand

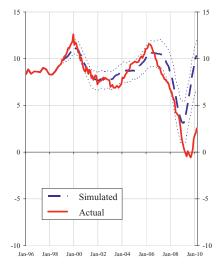
²¹ The analysis presented in Giannone et al. (2010) shows that the effect of a monetary policy shock on euro area M1 is large and persistent in normal ('pre-crisis') times, *i.e.* there is a strong liquidity effect. In the exercise presented in Figure 7, the underlying structural shock is not identified. Nonetheless, we find that M1 behaves during the crisis period as expected by the model conditionally on the cycle. This suggests that there was no change in the liquidity effect. This view is supported by the analysis of Lenza et al. (2010) presented below.

Figure 7: Comparison of outturns with conditional forecasts in Giannone et al model

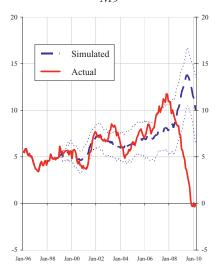
annual percentage change, seasonally adjusted; 68% confidence intervals

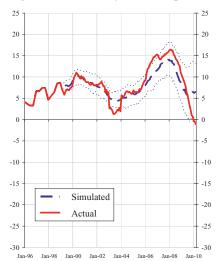


Loans to households for house purchase

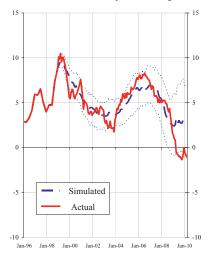




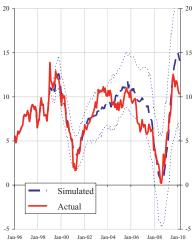


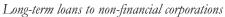


Loans to households for consumption









for the overnight deposits and currency comprising M1. By implication, conditional on the introduction of non-standard monetary policy measures, the onset of financial crisis does not appear to have weakened the liquidity effect found in the pre-crisis data. The availability of short-term monetary liquidity to the non-financial sector was therefore not impaired by the crisis itself. At a minimum, runs on retail overnight deposits – characteristic of the 1931 financial crisis in the United States, as discussed briefly in Section 2 – were successfully avoided during the recent episode.

Second, in general the behaviour of credit variables has followed a path consistent with the pre-crisis regularities captured by the Giannone et al. model. In particular, the observed evolution of short-term loans to the non-financial corporate sector – a credit component that is seen as particularly crucial at times of economic distress, given its buffering role in corporate cash flows – also closely mimics that which would have been anticipated by the model in the event of a sharp fall in economic activity. This again supports the view that the Eurosystem's non-standard monetary policy measures were effective in supporting financial intermediation and maintaining monetary policy transmission.

Long-term loans to firms appear are more significantly affected (in both economic and statistical senses) by the financial crisis, especially from the middle of 2009. While *prima facie* this raises some doubts about the effectiveness of the non-standard measures, one possible explanation is a shift out of longer-term bank borrowing to the issuance of debt securities by large euro area companies. Taking a broader view of the corporate balance sheet rather than focusing solely on bank loans is an important future extension to analysis within this framework. Turning to the household sector, we again see that observed loan growth was weaker (in a statistically significant sense) than the model would have predicted, both for house purchase and for consumption. That said, at least for housing loans, the observed dynamic pattern is similar to that anticipated by the model with both actual and simulated series showing a recovery from mid-2009 onwards.

Where the biggest deviation between actual and simulated paths emerges is in the evolution of M3 growth. Part of the explanation of this discrepancy comes from the model's failure to explain the observed evolution of the slope of the yield curve during the financial crisis. The slope of the yield curve is an important determinant of M3 behaviour in the Giannone et al. model. The significant steepening of the yield curve during the financial crisis (as short-term rates were cut aggressively from October 2008 on) is not well-captured by the model simulation (which would have foreseen long and short-term rates falling by more similar amounts): therefore, the model anticipates less substitution out of monetary assets prompted by higher returns available on longer maturity non-monetary assets. Yet this feature alone cannot fully explain the unanticipated weakness of M3 growth observed during the financial crisis is an important issue for future study.

This final observation poses a number of interesting and potentially important questions. In seeking behaviour that differs from pre-crisis historical regularities, our analysis focuses attention on the *liability* side of bank balance sheets, rather than the asset side. In consequence, one might ask – in contrast with much of the existing literature – whether the propagation of the 2007-10 financial crisis should be seen as via a 'bank funding crunch', rather than as a 'bank credit crunch'. Equally, one might ask whether offering to provide greater central bank intermediation through the introduction of non-standard monetary policy measures has led to a switch from traditional deposit sources of funding to reliance (and potentially dependence) on central bank facilities. More generally, the analysis suggests that, conditional on developments in the real economy, the interaction between the financial and non-financial sectors was in line with historical regularities. In seeking explanations for the financial crisis, one may therefore focus on frictions *within* the financial sector in the manner suggested by Gertler and Karadi (2009), rather than *between* the financial and non-financial sectors.²²

All these issues entail connections to the narrative discussion of the design and implementation of non-standard monetary policy measures in Section 3. Ideally, we would endeavour to test some of the implications of this narrative discussion in a more structured way. But such an approach requires identification of the structural shocks driving the behaviour of the data, which – as already mentioned – poses significant practical challenges. This is therefore left for further work. Such work would need to start with the development of a model of bank behaviour in the money market, which could provide a theoretical basis for making identifying assumptions. Against this background, the results described above should be characterised as a set of 'stylised facts' for the crisis sample. If it is to be considered an empirically plausible framework to address the underlying substantial questions, any theoretical model should be able to replicate these data regularities.

4.2 <u>Exercise 2</u>: <u>Effect of spreads on monetary and credit variables</u>

To complement the exercise discussed above and relate the results back to the money multiplier discussion in Section 2, we also briefly recall and comment upon the analysis presented in Lenza et al. (2010). Since the details of that exercise are discussed at length in the paper itself, here we simply sketch the main elements of the approach.

The analysis derives from the impact of non-standard measures on money market interest rate spreads, which was described briefly at the end of Section 3. (One aspect of) the effect of non-standard measures is quantified by tracing the implications of changes in these spreads on monetary

²² Note that this statement should not be read as suggesting that frictions between the financial and non-financial sectors are negligible or unimportant. On the contrary, the information content of money and credit flows rests on the existence of such frictions. The relevant point here is that such frictions between the financial and non-financial sectors exert influence at all times: in seeking explanations of the crisis, one needs to identify frictions that became more important at the onset of the crisis. In this respect, our analysis suggests that intra-financial sector frictions – and thus heterogeneity within the financial sector – may have a more important role to play.

and financial variables through the Giannone et al. model. In other words, the analysis assumes that the financial sector continues to behave more or less in line with pre-crisis regularities captured by the model²³ and evaluates how the impact of non-standard measures on money market spreads influences other macroeconomic variables. Moreover, by construction the exercise explores only one channel of transmission, namely via interest rate spreads. Effects operating through confidence or other channels are neglected, and may (substantially) augment the impact of the non-standard measures on the real economy and financial system.

More precisely, two conditional forecasts are constructed on the basis of the model: one based on the observed path of money market spreads (which is labeled the 'policy scenario' (P) since it incorporates the effects of the non-standard measures) ($E_{A(L)}(X_{t...T} | X_{0...t-1}; \mathbf{P})$), and the other based on the levels of spread observed immediately after the failure of Lehman (which is labeled the 'no policy scenario' (NP) since it is intended to capture the effect of the financial shock coming from Lehman if this had *not* been offset by a policy response) ($E_{A(L)}(X_{t...T} | X_{0...t-1}; \mathbf{NP})$). The impact of the non-standard measures is then quantified as the difference between these two conditional forecasts, i.e.

$$Impact_{ns} = E_{A(L)}(X_{t...T} | X_{0...t-l}; \mathbf{P}) - E_{A(L)}(X_{t...T} | X_{0...t-l}; \mathbf{NP})$$

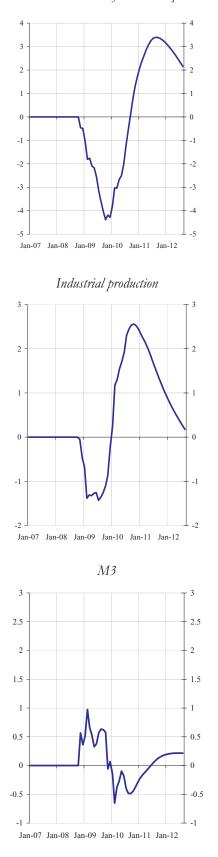
As described in Lenza et al., the spread assumptions differ between the two scenarios along three dimensions: (a) the spread between EURIBOR and OIS rates at 3 month maturity (see Figure 3); (b) the spread between the EONIA and the ECB's MRO rate (see Figure 5); and (c) the spread between the 1-year and 1-month EURIBOR (capturing the slope of the money market yield curve, which was influenced by the conduct of the 12-month LTROs in the second half of 2009).

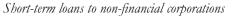
Figure 8 reproduces the results of this exercise that are relevant for the discussion here. These are based on different paths from the spread starting from October 2008 (i.e. at the Lehman failure) and show the impact of spread effects through end-2012. Focusing exclusively on these money market spread-related effects allows a number of complementary observations to be made. First, overall the results from this exercise are consistent with the view that non-standard measures supported the growth of bank loans, even though the impact differed between households and corporations, and

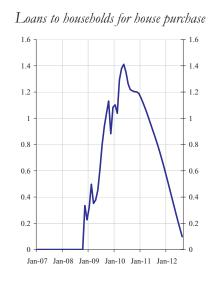
²³ Note we assume that the crisis <u>did</u> affect the behaviour of the financial sector, but we also assume that the non-standard measures introduced by the Eurosystem served to offset this impact (at least with regard to the expansion of loans by banks), conditional on developments in real activity. The assumption that the economy behaves in line with pre-crisis regularities is thus consistent with – indeed, draws upon – the previous exercise described in Section 4.1.

Figure 8: Impact of spread effects of non-standard measures in Lenza et al.

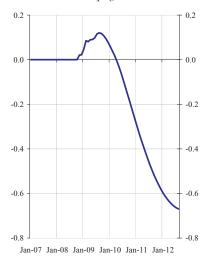
differences in annual growth rates between P and NP scenarios, percentage points, seasonally adjusted



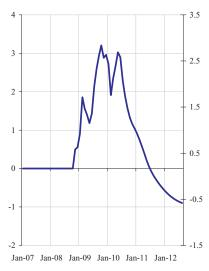












Working Paper Series No 1290 January 2011 was non-monotonic in the latter case.²⁴ At the same time, these results caution against interpreting month-to-month evolution of sectoral loan data as an indicator of the success of non-standard measures in real time: given differences in impact across sectors and over time, a more medium-term perspective is required for the assessment to be meaningful. Second, the results suggest that the non-standard measures leant (modest) support to real activity and employment, even if this was not sufficient to offset the significant macroeconomic shocks associated with the onset of financial crisis. Third – and most relevantly for the discussion in this chapter – the exercise demonstrates that, even while non-standard measures supported loan growth and the expansion of narrow money M1, they had only a very modest (and non-monotonic) effect on the evolution of the broad monetary aggregate M3.

Recall that the Eurosystem's non-standard measures were associated with a strong increase in the monetary base. More precisely, high-powered money expanded by slightly more than 20% in the months after the failure of Lehman. By contrast, from the analysis summarised by the charts in Figure 8, the measures appear to have little impact on broad money M3, which – even at its maximum – only increases by 1% relative to the baseline in the model exercise. As a result, the money multiplier falls significantly.

Using Figure 8, one can argue that non-standard measures were supportive of credit and economic activity, notwithstanding the absence of stronger broad money growth. The richer understanding of the joint dynamic interactions among monetary and financial variables and the real economy offered by the Giannone et al. model demonstrates that non-standard measures can be successful (at least through the specific money market spread-related effects analysed in this exercise) even if they do not lead to an expansion of broad money that is equi-proportional to the expansion of high-powered money associated with the implementation of those measures. In short, a deeper empirical and behavioural view of financial intermediation that that reflected in the traditional text book money multiplier model helps to develop a better understanding of the impact of non-standard measures. The Giannone et al. framework for monetary analysis represents an important advance in that direction.

5. Concluding remarks

Understanding the macroeconomic impact of non-standard monetary policy measures during the recent financial crisis is a challenging task. Against the background of experiences during the Great Depression analysed in detail by Friedman and Schwartz, we have argued that an important element

²⁴ As shown in Figure 8, the spread related impact of non-standard measures on short-term loans to non-financial corporations and unemployment is negative (and thus perverse) in the short run, reflecting the lagged responses to monetary policy shocks reported in Giannone et al. (2010).

in quantifying this impact is to explore the interaction of non-standard measures with financial intermediation, especially through the banking sector. This requires development of a framework to relate bank balance sheets (or, equivalently, monetary and credit aggregates) to monetary policy actions (and thus developments on the central bank balance sheet).

Existing text book models of this relationship in the money multiplier tradition are clearly inadequate. This assertion has been amply illustrated in the narrative presented in this chapter. Yet theoretical modeling has not advanced sufficiently to offer an adequate replacement. In line with the ECB's regular monetary analysis, we have therefore adopted an empirical approach: identifying regularities in the pre-crisis data and using these as a benchmark against which to make a real time empirical assessment of the evolution of money, credit, bank behaviour and their impact on the macroeconomy during the financial crisis. Such considerations are of special relevance in the euro area, given the bank-centred structure of the financial system.

The results of our analysis are preliminary and multifaceted. It would therefore be misleading to draw definitive or sharp conclusions, especially at this early stage when non-standard measures are still in place and financial tensions persist. Nonetheless, a number of observations about the impact of the Eurosystem's non-standard measures can still be made.

First, we have found evidence that non-standard measures did support financial intermediation, credit expansion and economic activity in the euro area in the face of financial crisis. They were successful in that sense.

Second, we have shown that such support is possible even in an environment where the expansion of the monetary base associated with the implementation of non-standard measures does not lead to an equi-proportional (or indeed any) expansion in broad money. This both illustrates the weakness of the money multiplier model – which would see such an expansion of broad money as key – and points to a need for further work to understand better the behaviour of the banking system and its interaction with the real economy. In particular, we view the impact of heterogeneity within the financial sector as a crucial element in explaining recent developments.

In sum, we interpret our results as offering evidence in support of the view that the introduction of non-standard measures has supported the availability of monetary liquidity to the non-bank private sector and flow of bank loans to households and, especially, corporations – resulting in an outcome that largely mimics what would have been anticipated in the face of the observed sharp fall in economic activity were the financial sector to be functioning normally. Since many concerns surrounding the impact of financial crisis stem from worries about a 'credit crunch' and drying up of bank loan supply, this evidence offers a favourable view of the non-standard measures.

Yet the measures appear less successful in supporting the dynamics of broad money, which is usually seen as having a relationship with macroeconomic stability over longer horizons. Should the impact of the financial crisis be prolonged and broad money exhibit a persistent abnormal weakness, this would be a cause for concern. However, since such persistent weakness is more likely to be symptomatic of structural weaknesses in the financial sector (e.g. underlying solvency problems, governance issues and inefficiencies), the scope for the non-standard monetary policy measures discussed here to manage such concerns may be limited. Thoroughgoing financial reform – involving bank recapitalisations, restructuring of the financial sector and improved regulation and supervision – are the more relevant mechanisms to address such underlying weaknesses.

Experience in recent years demonstrates the potentially powerful stabilising effects of non-standard monetary policy measures. But the limits of such measures also need to be recognised and respected.



References

- Banbura, M., D. Giannone, and L. Reichlin (2010). "Large Bayesian VARs," Journal of Applied Econometrics 25(1), pp. 71-92.
- Bernanke, B.S. (1983). "Non-monetary effects of the financial crisis in the propagation of the Great Depression," *American Economic Review* 73(3), pp. 257-76.
- Borio, C. and P. Disyata (2009). "Unconventional monetary polices: An appraisal," BIS working paper no. 292.
- Christiano, L.J., R. Motto and M. Rostagno (2003). "The Great Depression and the Friedman-Schwartz hypothesis," Journal of Money, Credit and Banking 35(6), pp. 1119-98.
- Cùrdia, V. and M. Woodford (2010). "The central bank balance sheet as an instrument of monetary policy," *Carnegie-Rochester Series on Public Policy*, forthcoming.
- De Mol, C., D. Giannone, and L. Reichlin (2008). "Forecasting using a large number of predictors: Is Bayesian regression a valid alternative to principal components?" *Journal of Econometrics* 146(2), pp. 318-328.
- Fischer, B., M. Lenza, H. Pill and L. Reichlin (2009). "Monetary analysis and monetary policy in the euro area," *Journal of International Money and Finance* 28(7), pp. 1138-1164.
- Friedman, M. and A.J. Schwartz (1963). A monetary bistory of the United States, Princeton University Press.
- Gagnon, J., M. Raskin, J. Remache and B. Sack (2010). "Large-scale asset purchases by the Federal Reserve: Did they work?" FRB New York staff report no. 441.
- Gertler, M. and P. Karadi (2009). "A model of unconventional monetary policy," New York University (available at http://www.econ.nyu.edu/user/gertlerm/gertlerkaradiapril2010conference.pdf).
- Giannone, D., M. Lenza and L. Reichlin (2010). "Money, credit, monetary policy and the business cycle in the euro area," ECB (available at http://www.ecb.int/events/conferences/html/moneymechanism.en.html).
- Goodhart, C.A.E. (2010). "Money, credit and bank behaviour: Need for a new approach," National Institute Economic Review 214, pp. F73-82.
- Gorton, G.B. and A. Metrick (2009). "Securitized banking and the run on repo," Yale ICF working paper no. 09-14.
- Heider, F., M. Hoerova and C. Holthausen (2009). "Liquidity hoarding and interbank market spreads: The role of counterparty risk," ECB working paper no. 1126.
- Joyce, M., A. Lasaosa, I. Stevens and M. Tong (2010). "The financial market impact of quantitative easing," Bank of England working paper no. 393.
- Kozicki, S., E. Santor and L. Suchanek (2010). "Central bank balance sheets and long-term forward rates," in J. Chadha and S. Holly (eds.) *Lessons for monetary policy from the financial crisis*, Cambridge University Press.
- Lenza, M., H. Pill and L. Reichlin (2010). "Monetary policy in exceptional times," Economic Policy 62, pp. 295-339.
- Meltzer, A.H. (2007). A history of the Federal Reserve, vol. 1, Chicago University Press.
- Papademos, L. and J. Stark (eds.) (2010). Enhancing monetary analysis, Frankfurt: European Central Bank.
- Rasche, R.H. (1987). "M1 velocity and money demand functions: Do stable relationships exist?" *Carnegie-Rochester Conference Series on Public Policy* 17, pp. 9–88.
- Trichet, J-C. (2009). "The ECB's enhanced credit support," Address at the University of Munich annual symposium, http://www.ecb.europa.eu/press/key/date/2009/html/sp090713.en.html.