

Determinants of Banking System Fragility: A Regional Perspective

Hans Degryse

(KU Leuven, Tilburg University & CEPR)

Muhammad Ather Elahi

(CBER, Institute of Business Administration)

María Fabiana Penas

(Tilburg University)

Second Conference of the ESCB Macro-prudential Research Network, Frankfurt, October 30, 2012

KU LEUVEN Motivation

Financial systems exhibit periods of instability

Proportion of Countries with Banking Crises, 1900-2008 Weighted by Their Share of World Income The Great 45 The First Global Financial Crisis of 21st Depression Century 40 35 Emerging Markets, Japan the Nordic Countries, and US(S&L) 30 World War I Percent of counties 25 20 The Panie 15 of 1907 10 25 66 002 951 8 8 00

Source: Reinhart and Rogoff (2008) NBER WP 14587

- Shocks to a country's financial system are very costly and may spread to other countries within and across regions
 - E.g. financial crisis of 2007-2009, sovereign crisis in Eurozone
- Q. Do regional banking system characteristics help in mitigating regional banking fragility?
- Q. Do regional banking system characteristics help in mitigating cross-regional contagion?

KU LEUVEN Banking Fragility

- Theory: role of *regional* banking system characteristics
 - Underinvestment in liquidity may lead to contagion (Bhattacharya and Gale (1987), Freixas and Holthausen (2005))
 - shocks from one country may spread to other countries/ regions (Allen and Gale (2000), Freixas et al. (2000))
 - A higher degree of capitalization may reduce contagion (Allen and Gale (2000), Freixas, Parigi and Rochet (2000))
 - Competition: competition-fragility <-> competition-stability views (e.g. Allen and Gale (1994), Boyd and de Nicoló (2005)); Martinez-Miera and Repullo (2010))
 - Foreign banks: the presence of foreign banks may help to absorb shocks or transmit shocks (Cetorelli and Goldberg (2012), Ongena, Peydró and van Horen (2012)
 - Wholesale funding: banking systems relying more on wholesale funding may be more fragile (Huang and Ratnovski (2009), De Haas and van Lelyveld (2011))

Empirics

- Many studies that look at
 - individual banks (e.g. De Jonghe (2010), Gropp et al. (2006, 2009)
 - country level (e.g. Beck et al. (2006))



Banking Fragility – Our Approach

- **Regional** banking system fragility:
 - extreme negative returns of several countries' banking indices in a region occur simultaneously (coexceedances)
- We follow the approach of Bae, Karolyi and Stulz (RFS 2003):
 - they use general market indices for Asia (10 countries), Latin America (7 countries), the US and Europe to study contagion within and across regions.
- We study regional banking system fragility using countries' banking indices
- We add regional banking system characteristics as explanatory variables (liquidity, capitalization, competition, degree of foreign banks, wholesale funding)

Main contributions and outline

1. We study regional banking fragility

KU LEUVEN

- Investigate which macro factors and <u>regional banking system</u> <u>characteristics</u> influence regional banking fragility
- 2. We study cross-regional banking contagion
 - Explore cross-regional banking contagion using the number of coexceedances in other regions as explanatory variable
 - Investigate which banking characteristics in the host region alleviate cross-regional banking contagion

Methodology

We focus on *negative* extreme returns

KU LEUVEN

- Exceedance: return on the country's banking index lies below 5th percentile value.
- Coexceedances: when at least 2 countries are simultaneously in the left tail. It ranges from 2, ..., N (where N is the total number of countries in the region)
- We distinguish five categories according to the number of coexceedances, i.e. 0, 1, 2, 3, and 4 or more countries in the tail
- We employ a multinomial logistics model $P_i = \frac{G(\beta'_i x)}{1 + \sum_{j=1}^{m-1} G(\beta'_j x)}$

to explain the number of coexceedances in a region as a function of a set of covariates *x*. The covariates include common macro factors and regional banking system characteristics.

For the US and Europe, we use a logit model as we treat each of them as "one country"

Data and some descriptives

 Coexceedances computed employing Datastream country banking indices from July 1, 1994 to December 31, 2008 (3784 daily observations) (10 Asian, 7 Latin American countries; US and Europe)

Panel A: Asia			Ра	Panel B: Latin America		
No. of Relative				No. of Relative		
Coex. Frequency				Coex. Frequency		
0	2497	0.660	0	2832	0.748	_
1	908	0.240	1	719	0.190	
2	240	0.063	2	145	0.038	
3	84	0.022	3	48	0.013	
>=4	55	0.015	>=4	40	0.011	

KU LEUVEN

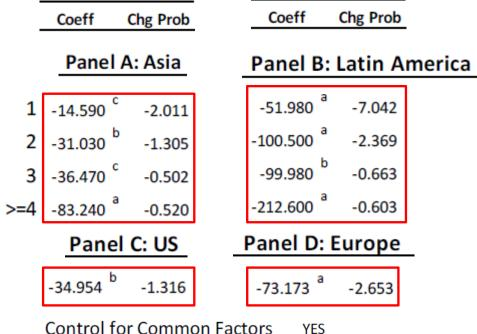
Panel C: US			 Panel D: Europe		
0	3594	0.950	0	3594	0.950
1	190	0.050	1	190	0.050



- Explanatory variables:
 - Regional macro common factors as in Bae, Karolyi and Stulz (RFS 2003):
 - Conditional volatility based on regional index derived from a GARCH(1,1) model
 - Daily changes in regional exchange rate
 - Daily 'one-year "regional" interest rate'
 - **Regional banking system characteristics** (Bankscope)
 - Liquidity: (cash + cash equivalent) / total assets
 - Capitalization: capital / total assets
 - Concentration: C5
 - Degree of foreign banks: fraction of foreign held banking assets in region (Claessens and van Horen (2012))
 - Wholesale funding: "net loans/ customer funding"
 - Asia and Latin America: we employ a country's banking assets as weights to compute the regional values.
 - US and Europe are treated each as "one country"

KU LEUVEN 1. Liquidity and Regional Fragility

Table 6: Banking System Characteristics and Regional Banking System Fragility

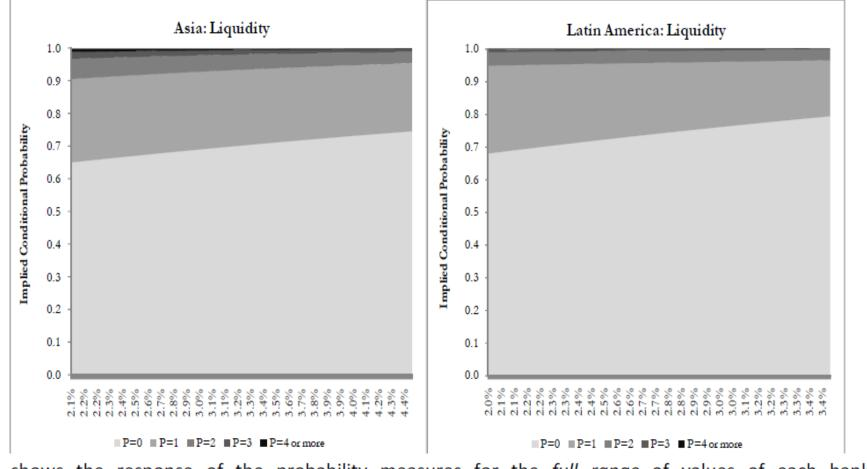


Control for Common Factors YES ^{a, b,} and ^c denotes significance level of 1%, 5% and 10% respectively

 Liquidity reduces regional banking fragility. The effects have the highest economic significance for Latin America.

KU LEUVEN 1. Liquidity and Regional Fragility

Figure 2: Coexceedance Response Curve of Banking Characteristics in Asia and Latin America



This shows the response of the probability measures for the *full range* of values of each banking characteristic, instead of focusing on the average value as is the case in the marginal probabilities reported in the Tables 5 and 6

KU LEUVEN 1. Capitalization and Regional Fragility

	Coeff C	hg Prob		Coeff	Chg Prob			
	Panel A: Asia			Panel B:	Latin A	merica		
1	9.014	1.327		-32.980 ^a	-4.587			
2	14.390	0.570		-50.560 ^a	-1.188			
3	46.590	0.701		-34.100	-0.209			
>=4	-17.290	-0.155		-71.670 ^b	-0.239			
	Panel C: US			Panel D: Europe				
	-46.513 ^b	-1.748		-2.642	-0.097			
Control for Common Factors YES								

Table 6: Banking System Characteristics and Regional Banking System Fragility

^{a, b,} and ^c denotes significance level of 1%, 5% and 10% respectively

 Capitalization reduces regional banking fragility for Latin America and US, which are on average better capitalized

KU LEUVEN 1. Concentration and Regional Fragility

Table 6: Banking System Characteristics and Regional Banking System Fragility

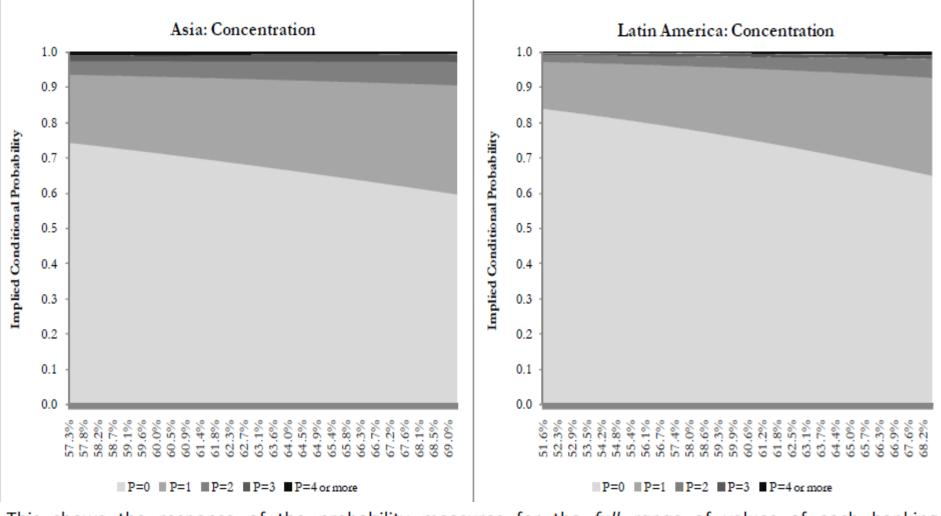
-	Coeff C	hg Prob		Coeff	Chg Prob	
-	Panel A	-	Panel B:	Latin A	merica	
1	5.773 ^a	0.966		5.822 ^a	0.820	
2	6.403 ^a	0.238		7.746 ^a	0.181	
3	4.206	0.041		3.350	0.016	
>=4	-1.850	-0.028		11.150 ^c	0.038	
Panel C: US				Panel D:	Europe	- -
	32.830 ^a	1.199		38.664 ^a	1.338	
	C 1 1 C	~				

Control for Common Factors YES

 $^{\rm a,\,b,}$ and $^{\rm c}$ denotes significance level of 1%, 5% and 10% respectively

 Concentration increases regional banking fragility in all regions => support for competition-stability view

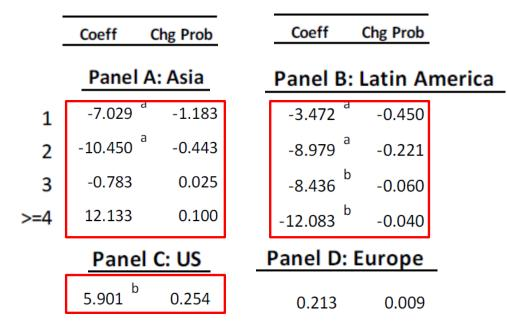
KULEUVEN 1. Concentration and Regional Fragility



This shows the response of the probability measures for the *full range* of values of each banking characteristic, instead of focusing on the average value as is the case in the marginal probabilities reported in the Tables 5 and 6

KULEUVEN 1. Foreign Banks and Regional Fragility

Table 6: Banking System Characteristics and Regional Banking System Fragility

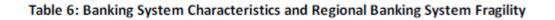


Control for Common Factors YES ^{a, b,} and ^c denotes significance level of 1%, 5% and 10% respectively

Impact of foreign banks depends upon region

- reduces fragility in Asia and Latin America
- increases fragility in the US

KU LEUVEN 1. Wholesale Funding and Regional Fragility



	Coeff (Chg Prob		Coeff	Chg Prob	
	Panel A	: Asia	_	Panel B:	Latin A	merica
1	-2.087 ^a	-0.373		-1.042	-0.112	
2	-1.639 ^c	-0.057		-5.782 ^b	-0.153	
3	0.231	0.013		-4.881	-0.036	
>=4	5.249 ^b	0.040		-10.570 ^b	-0.039	
	Panel C: US			Panel D:	Europe	_
	5.919 ^b	0.223		1.353	0.049	

Control for Common Factors YES ^{a, b,} and ^c denotes significance level of 1%, 5% and 10% respectively

- Impact of **wholesale funding** differs across regions:
 - increases fragility in US and extreme coexceedances in Asia
 - lower number reduces fragility in Latin America and of coexceedances in Asia

KULEUVEN 1. Summary of Results on Regional Fragility

- Regional banking characteristics:
 - Greater liquidity and capitalization reduce regional banking fragility.
 - Support for the competition-stability view
 - Impact of foreign banks and wholesale funding depend upon region
 - Reduce fragility in Asia and Latin America
 - Increase fragility in the US

KU LEUVEN 2. Cross-regional contagion: general

- Cross-regional contagion:
 - analysed by including in the multinomial logit model, coexceedances in triggering region as additional explanatory variable
 - Asia as recipient: US and Europe are significant but US more important; Latin America only for higher number of coexceedances
 - Latin America as recipient: cross-regional contagion from any region significantly increases regional banking fragility, but the impact is lowest for Asia
 - Europe as recipient: cross-regional contagion from all three regions
 - US as recipient: only Europe and Latin America generate cross-regional contagion
 - In general: cross-regional contagion impact from developed region is higher than from developing region

KULEUVEN 2. Host-region banking characteristics and cross-regional contagion

Do host-region banking characteristics attenuate cross-regional contagion?

Include as additional covariate the interaction term

"coexceedances in triggering region* host-region bank characteristic"

- Liquidity: when significant, greater liquidity attenuates cross-regional contagion.
 - Asia: reduces contagion from Latin America
 - Latin America: reduces contagion from US
 - Europe: reduces contagion from Latin America
 - in general, even if not significant at the average level, still attenuating for several data points
- Capitalization: when significant, greater capitalization attenuates cross-regional contagion
 - Latin America: attenuates from US
 - Europe: attenuates from Asia and Latin America
 - in general, even if not significant at the average level, still attenuating for several data points
- Concentration, Foreign Banks and Wholesale Funding: results differ across region

KU LEUVEN Concluding remarks

- 1. Regional banking system characteristics influence regional fragility
 - Greater liquidity and capitalization help in mitigating regional banking fragility
 - Concentration increases regional banking fragility
 - Impact of foreign banks and wholesale funding depends upon region
- 2. A host region's banking liquidity and capitalization reduces the impact of cross-regional contagion

Implications for MaRs:

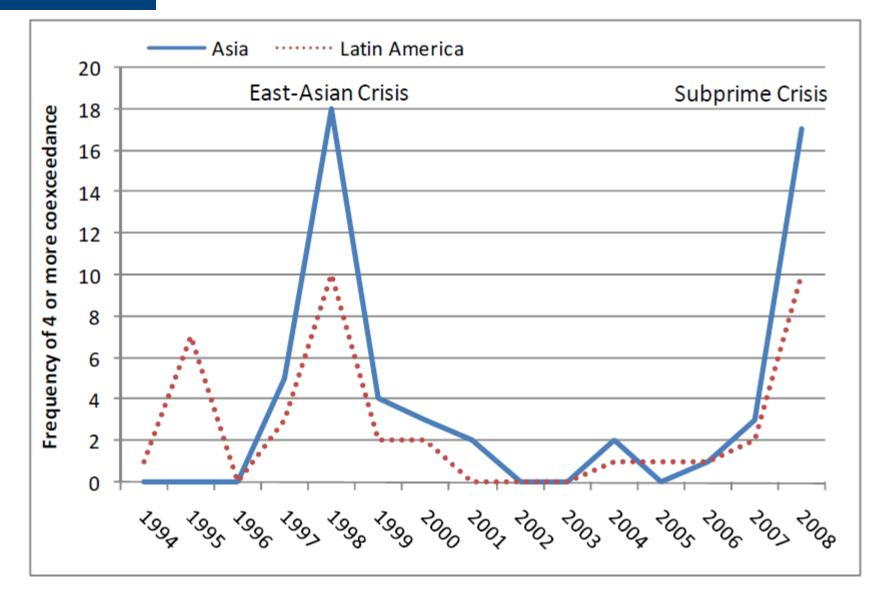
- monitor not only individual (or country's) banking characteristics but also a region's banking system characteristics

- a region's banking system characteristics may also mitigate the impact of cross-regional contagion



Thank you!

KU LEUVEN



Contagion within region

Contagion within region:

KU LEUVEN

- Unexplained portion of regional banking fragility
 - pseudo-R² is around 7 percent for Latin America and Asia with common factors and banking characteristics and is around 14% for US and Europe
 - = > Contagion within region is relatively larger in developing regions compared to developed regions